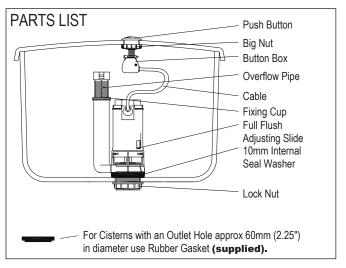
FLUIDMASTER®

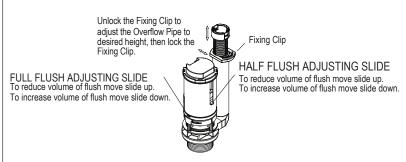
CABLE DUAL FLUSH VALVE INSTALLATION INSTRUCTIONS FOR TOILET CISTERN

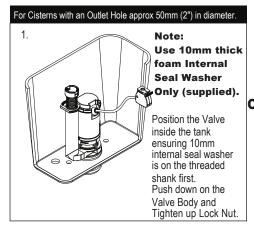


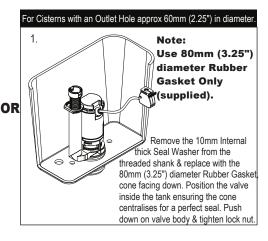
TO GET THE BEST RESULTS FROM YOUR FLUIDMASTER VALVE, PLEASE READ THESE INSTRUCTIONS CAREFULLY.

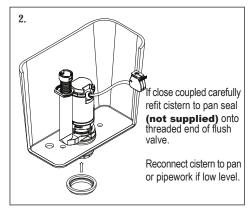
NOTE: SAVE INSTRUCTION SHEET FOR FUTURE REFERENCE CONCERNING THIS VALVES OPERATION & MAINTENANCE.

WARNING: Fluidmaster shall not be responsible or liable for any failure of, or damage to, this plumbing product caused by its use in toilet cisterns containing high concentraions of chlorine or chlorine related products. Do not overtighten nuts or tank/bowl may crack. Always use quality Fluidmaster parts when installing or repairing. Fluidmaster will not be responsible or liable for use of non-Fluidmaster parts during installation or repair.





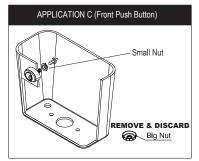


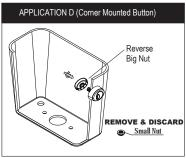


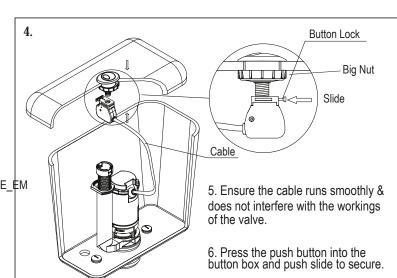
3. Select from one of the following 4 options, the correct mounting method for your cistern and follow the instructions.











IMPORTANT: DO NOT use plumber's putty to seal this fitting.

For more information in the U.K. contact:

Fluidmaster UK
Twyford Road

Rotherwas, Hereford, HR2 6JR

Tel: 01432 357331 Fax: 01432 264014

E-MAIL: salesuk@fluidmaster.com WEB: www.fluidmasterUK.com

GUARANTEE:

This Fluidmaster product is guaranteed to be free from defective materials and workmanship for a period of one year. Units returned under guarantee to Fluidmaster USA or Fluidmaster UK will be replaced without charge. Always use quality Fluidmaster repair parts when maintaining your Fluidmaster products. Fluidmaster shall not be responsible or liable for any damages caused by products used in Fluidmaster valves that were not manufactured by Fluidmaster, Inc.

WARNING:

Fluidmaster, Inc. Shall not be liable for incidental or consequential damages, including costs of installation, water damage, personal injury or for any damages resulting from abuse or misuse of the product, from overtightening or from failure to install or maintain this plumbing product in accordance with the written instructions, including use of non-Fluidmaster parts. Do not use in-tank drop-in toilet bowl cleaners containing bleach or chlorine. Use of such products will result in damage to tank components and may cause flooding and property damage. Use of such products will void this warranty.

PART # CMI - 550 REV. 3 01/11

© 2011 by Fluidmaster, Inc.

® Registered Trademark of Fluidmaster, Inc.